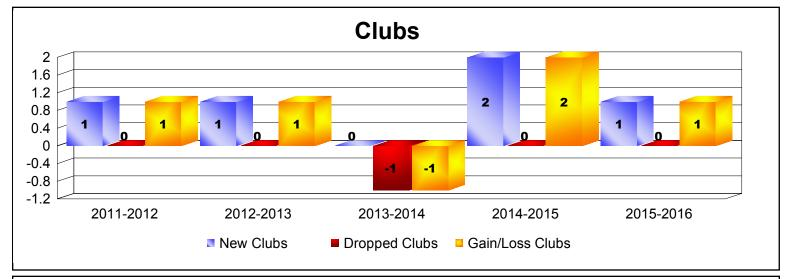
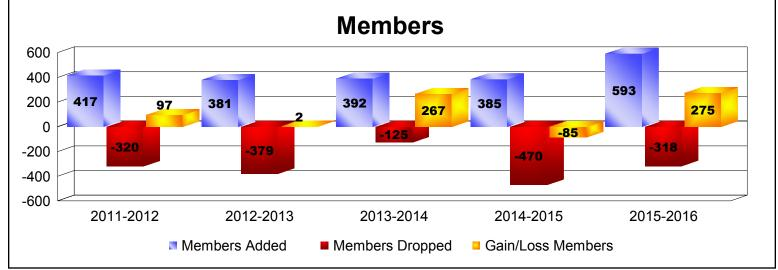
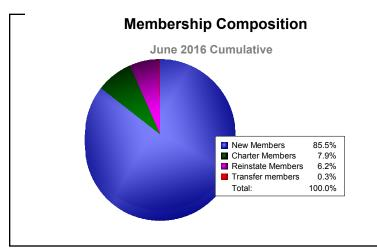
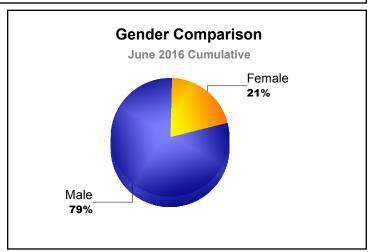
District 300B1 As of June 2016 Cumulative

Year	New Clubs	Dropped Clubs	Gain/ Loss Clubs	New Members	Charter Members	Reinstate Members	Transfer Members	Total Member Added	Total Members Dropped	Gain/ Loss Members
2011-2012	1	0	1	330	39	46	2	417	-320	97
2012-2013	1	0	1	334	32	13	2	381	-379	2
2013-2014	0	-1	-1	367	2	19	4	392	-125	267
2014-2015	2	0	2	299	60	25	1	385	-470	-85
2015-2016	1	0	1	507	47	37	2	593	-318	275
Average	1	0	1	367	36	28	2	434	-322	111









MBR0065 Page 1 of 1 9/15/2016 10:43:08AM